

Introduction

Curriculum maps illustrate the interconnectivity between course learning outcomes, student learning outcomes and institutional learning outcomes. This workshop will demonstrate the creation of curriculum maps and how they can be used as an effective assessment tool to track student performance.

At the end of the workshop, participants will be able to:

Link curriculum maps to student learning outcomes



What are Curriculum Maps?

Curriculum Maps are a visual, term-byterm representation of the paths students can take toward a successful and timely completion of their chosen course of study.

Curriculum maps are used as guides, and they should be used in conjunction with student advising, the online bulletin, and degree audits from DegreeWorks.

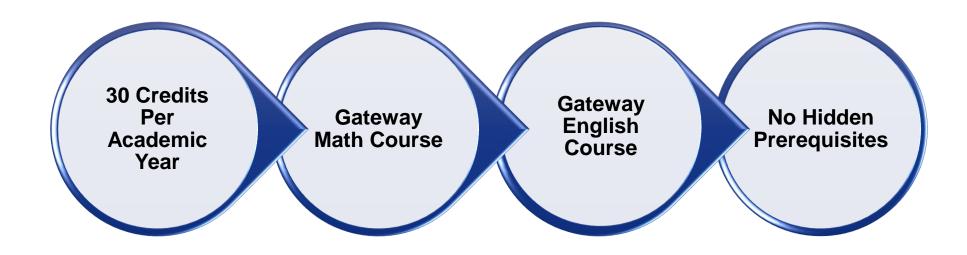
Curriculum maps can and should play a key role in proactive course scheduling and planning for academic departments.















Developing Curriculum Maps Fundamentals



Sample Curriculum Map

All Degree Maps are available to students, faculty, and staff:

https://www.lehman.edu/academics/degree-maps/





Accounting, BA

Academic Plan: ACC-BA Program Code: 02568

This degree map is a term-by-term sample course schedule designed to assist you and your advisor in planning your 4-year academic path to graduation with an Accounting Degree.

You and your advisor will use it, along with the program of study for your major (found in the <u>Lehman Catalog</u> for your admission year) and Degree Works (degree audit system), to formulate your customized plan.

| 30 | CUNY Common Core Credits | | |
|----|--|--|--|
| 12 | Lehman College Option Credits | | |
| 42 | Major Credits | | |
| 12 | Minor or Certificate Credits (recommended) | | |
| 24 | Elective Credits | | |

LEGEND:

Course Abbreviation

Credits

Class Name

Blue: Lehman Core Requirement (LCR) Requirement fulfilled

Green: Major Requirement Gold: Elective, Minor, or Certificate

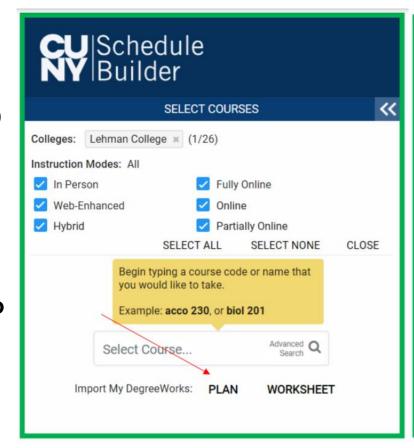
- see footnote

<u>Underlined information</u> is hyperlinked



Curriculum Maps, Student Educational Planner & Schedule Builder

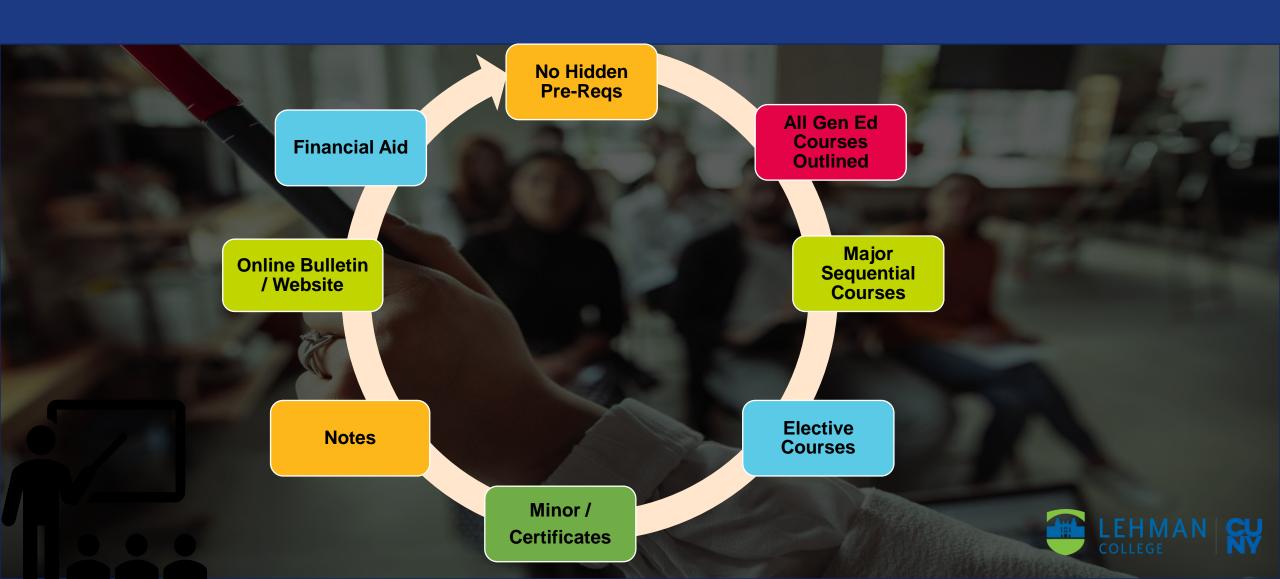
- The course sequences in the Curriculum maps are configured in the Student Educational Planner (SEP Plan) in DegreeWorks. The SEP Plans are initiated by advisors to individual students via DegreeWorks
- Students can import/enroll courses to Schedule Builder that are still needed to fulfill degree requirements from a SEP Plan or Worksheet in DegreeWorks





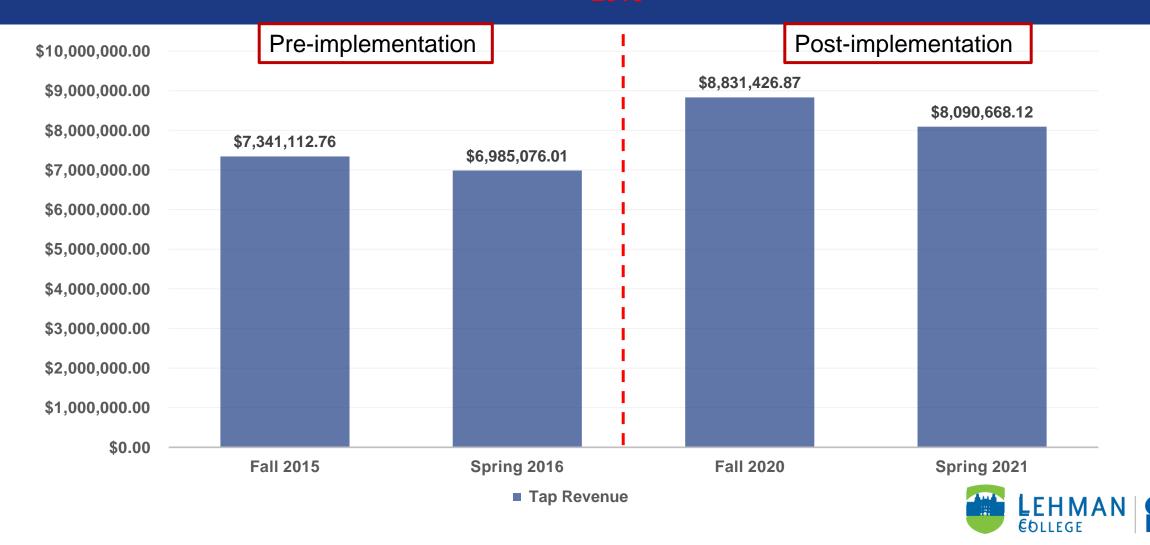


Curriculum Maps Benefits



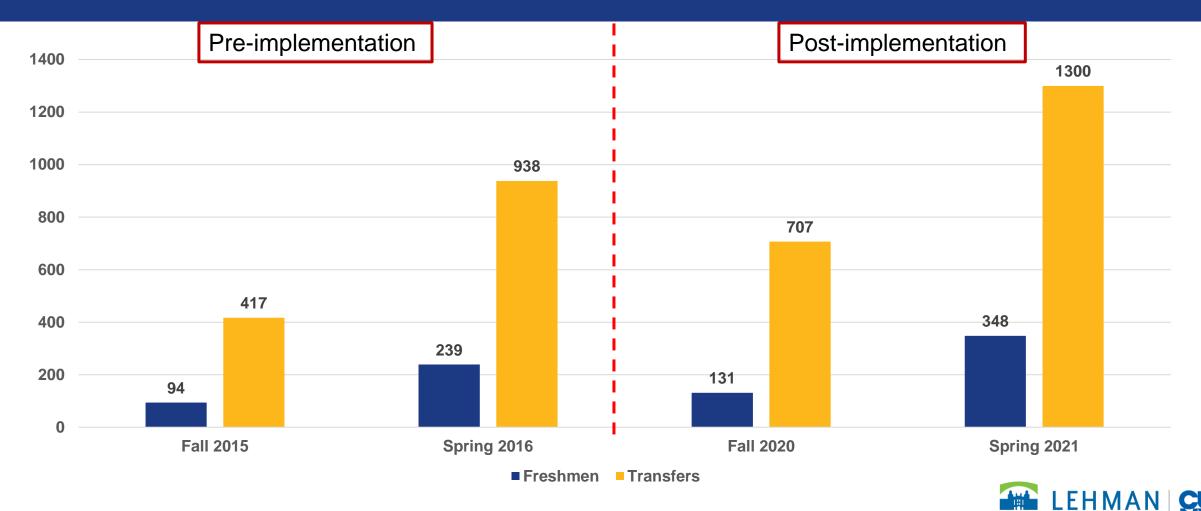
TAP Revenue

2018



Graduates by Cohort

2018



Graduation Rates





| Academic Year | Undergraduate | Graduate | Total Conferrals | Percentage Increase |
|---------------|---------------|----------|---------------------|------------------------|
| 2020 - 2021 | 2719 | 936 | 3655 | 3.07% |
| 2019 - 2020 | 2733 | 813 | 3546 | 9.24% |
| 2018 - 2019 | 2477 | 769 | 3246 | 13.14% |
| 2017 - 2018 | 2206 | 663 | 2869 | .06% |



Questions



